

THE BELGIAN NATIONAL BURDEN OF DISEASE STUDY

Establishing disease models for the Belgian national burden of disease study: challenges and perspectives

Sarah Nayani

Brecht Devleesschauwer

Rani Claerman

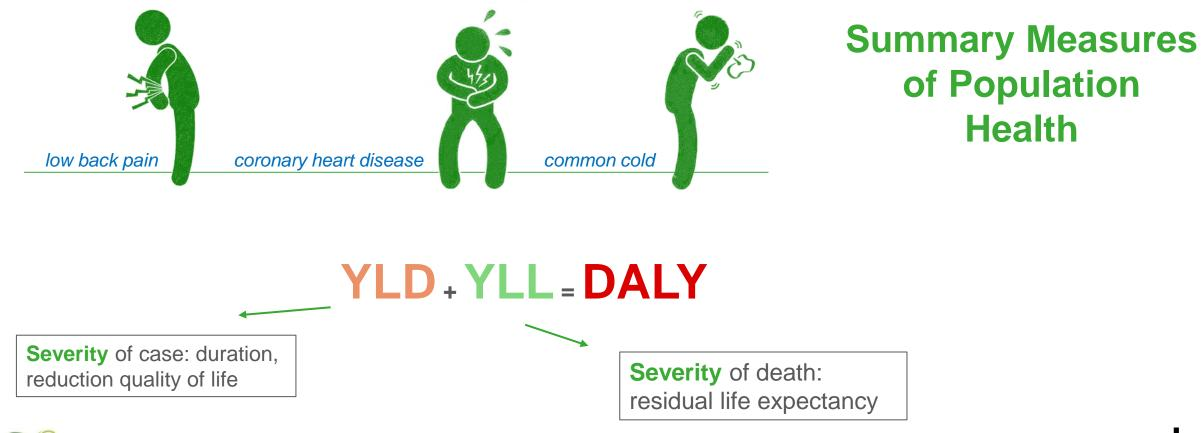
Robby De Pauw



The 17th European Public Health Conference – Lisbon, PT

Belgian national burden of disease study (BeBOD)

Which diseases are impacting our population the most?



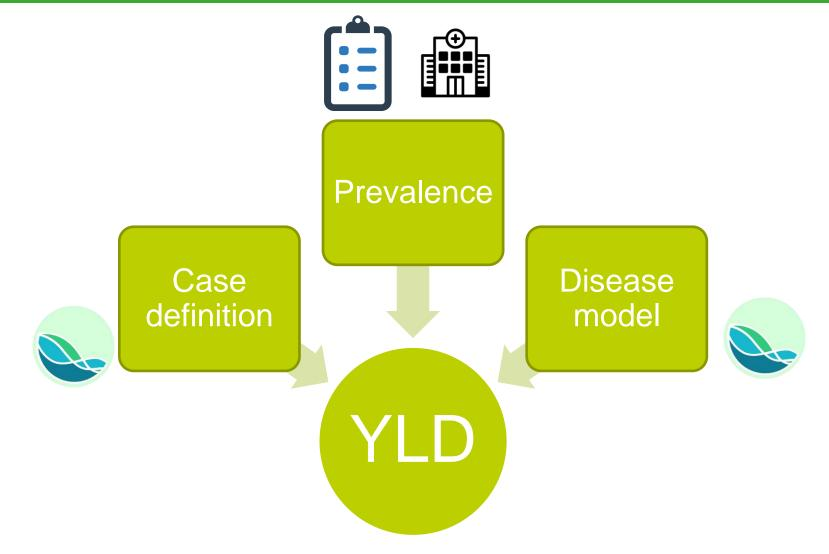


Belgian national burden of disease study (BeBOD)

Main objectives

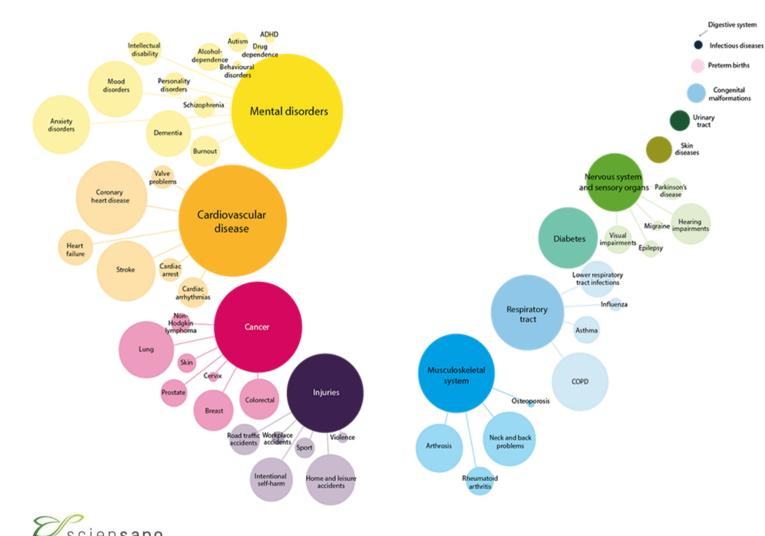
- Establish a **coherent framework** for routinely quantifying the burden of disease in Belgium using the DALY metric
- Calculate Belgian DALYs for key diseases and risk factors, allowing methodological flexibility
- Interaction with local stakeholders & capacity building
- Valorisation and appraisal of **local data sources**

The calculation of the non-fatal component of the disease burden (YLD) follows a stepwise approach





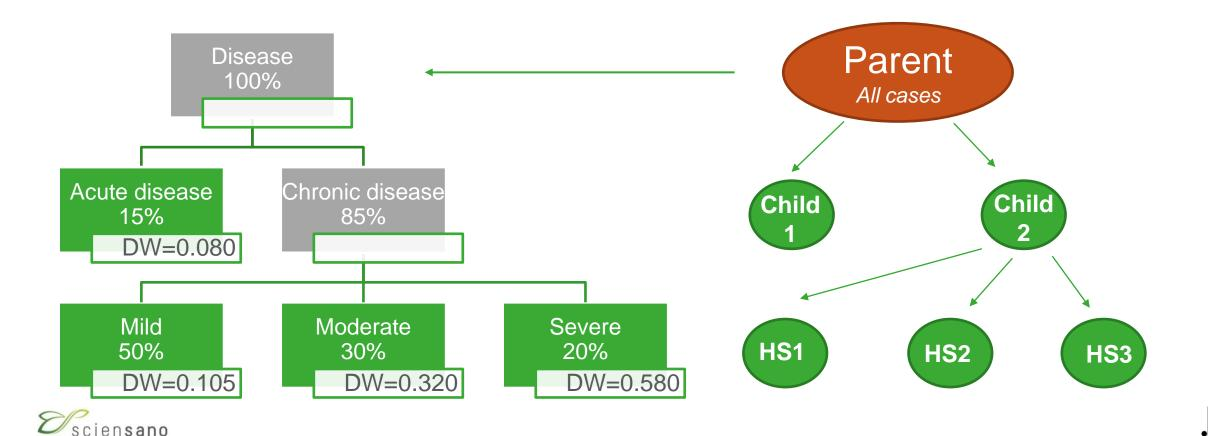
Prioritization of outcome to include in the study



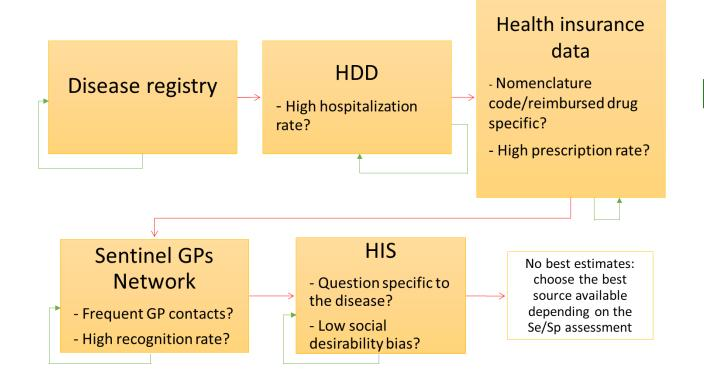
- Top causes of disease burden in Belgium based on the WHO Global Health Estimates
- Outcomes for which Sciensano has specific expertise and resources
- Outcomes that are relevant for estimations of the **burden** associated with **risk factors**

Methodology for the establishment of the disease model

• Disease model



Identification and evaluation of data sources to select the best available data source



Evaluation of data sources (sensitivity/specificity) based on their ability to capture symptomatic cases of a disease

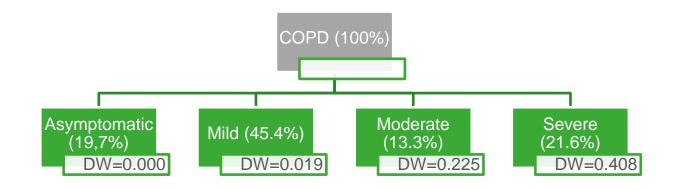
> Selection of the «best available» national data



Chronic obstructive pulmonary disease (COPD) Disease models

The severity grading of COPD follows the **GOLD** class definition

GOLD CLASS	FEV1 Score
I: Mild	≥ 80% of normal
II: Moderate	50-79% of normal
III & IV: Severe	< 50% of normal



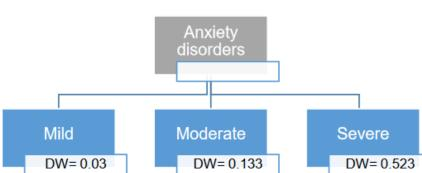
Health state	Lay description	DW
Asymptomatic COPD		0.000
Mild COPD	This person has cough and shortness of breath after heavy physical activity, but is able to walk long distances and climb stairs.	
Moderate COPD	This person has cough, wheezing, and shortness of breath, even after light physical activity. The person feels tired and can walk only short distances or climb only a few stairs.	
Severe COPD	This person has cough, wheezing, and shortness of breath all the time. The person has great difficulty walking even short distances or climbing any stairs, feels tired when at rest, and is anxious.	0.408



Mental and substance use disorders Disease models

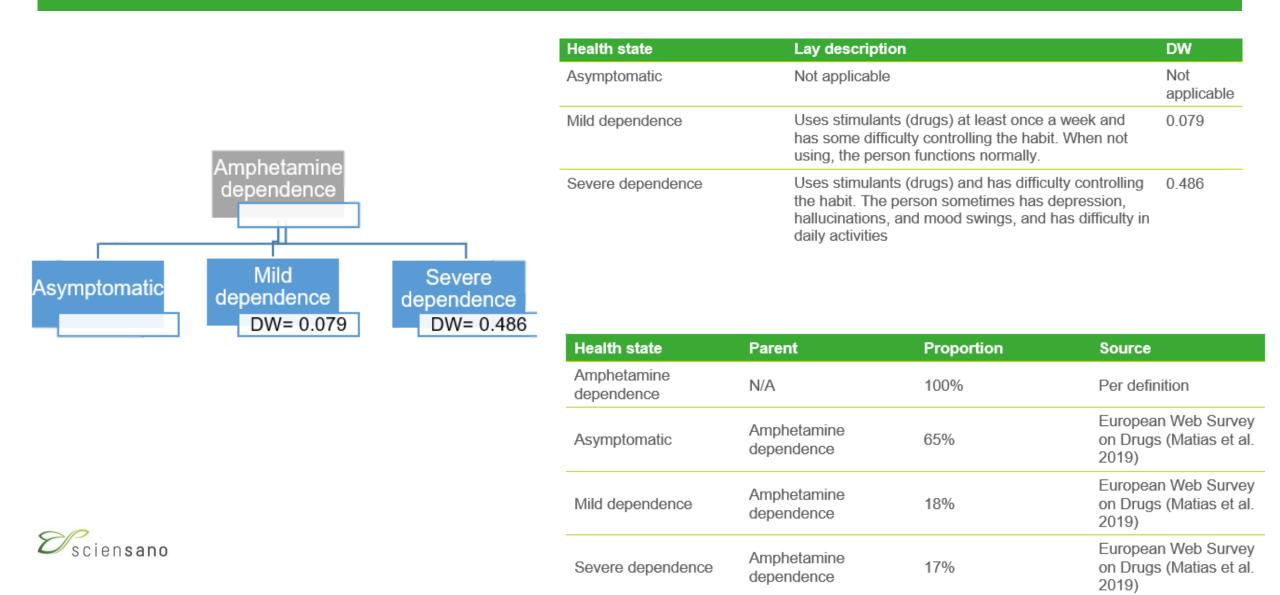
Health state	Lay description	DW
Anxiety disorder, mild	Feels mildly anxious and worried, which makes it slightly difficult to concentrate, remember things, and sleep. The person tires easily but is able to perform daily activities.	0.030
Anxiety disorder, moderate	Feels anxious and worried, which makes it difficult to concentrate, remember things, and sleep. The person tires easily and finds it difficult to perform daily activities.	0.133
Anxiety disorder, severe	Constantly feels very anxious and worried, which makes it difficult to concentrate, remember things, and sleep. The person has lost pleasure in life and thinks about suicide.	0.523

Health state	Parent	Proportion	Source
Anxiety disorder	N/A	100%	Per definition
Mild	Anxiety disorder	55%	GBD 2017
Moderate	Anxiety disorder	27%	GBD 2017
Severe	Anxiety disorder	18%	GBD 2017






Amphetamine dependence Disease models



Challenges



- Survey data limitations Severity and prevalence proportions are based on U.S. data (e.g., MEPS)
- Limited national epidemiological data



- Applicability in the Belgian Context
- Uniform Severity
 Assumptions



 Lack of Clinical Alignment



Complexity for Clinicians/Experts



Current status of BeBOD

https://burden.sciensano.be

III Total Disease Estimates

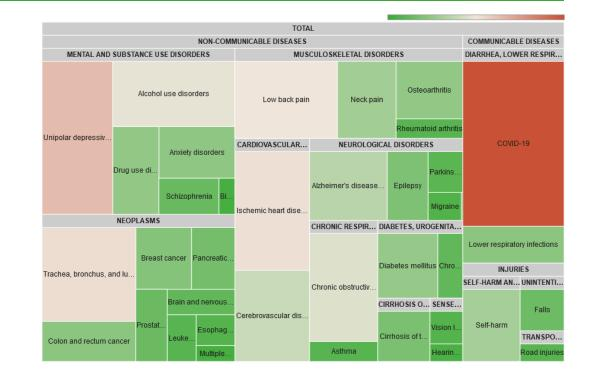
38 Diseases: DALY estimates

©₈ Cancer Estimates

- 57 Types of Cancer: Non-fatal burden
- **S** Causes of Death
- 151 Causes: Mortality estimates

🖴 Smoking Impact

Deaths attributable to cigarette smoking




Read the factsheet at Healthybelgium.be





Future perspectives for BeBOD

- Incorporate severity distribution in national surveys
 - Collect data on disease severity (mild, moderate, severe) through current surveys





https://burden.sciensano.be

Using adapted Global Burden of Disease (GBD) disease models, BeBOD calculates disease prevalence and severity levels to offer a **consistent** but locally relevant picture of health impacts. While GBD models offer a **valuable framework**, applying them in Belgium reveals **challenges**, including **limited local epidemiological data**, non-alignment with clinical grading, and reliance on U.S. survey data. Moving forward, enhancing **local data integration** and refining disease models for **regional specificity** is key for accurate disease burden estimates in Belgium.



Thank you







Contact

Sarah Nayani • sarah.nayani@sciensano.be •

Sciensano • Rue Juliette Wytsmanstraat 14 • 1050 Brussels • Belgium T +32 2 642 51 11 • T Press +32 2 642 54 20 • info@sciensano.be • www.sciensano.be

